

LIEBERT® LIQUI-TECT® 460 KIT ZONE LEAK-DETECTION SENSOR WITH CABLE

Product Specification/Installation Guide



The Liebert Liqui-tect 460 (LT460) provides zone detection of leaks, protecting equipment by constantly monitoring the area for leaking liquids. The LT460 is the ideal solution for perimeter sensing or serpentine coverage of areas requiring up to 100 ft of cable.

Selectable modes of operation provide flexible alarming options and protection for the cable. The LT460 constantly monitors a zone for leaks, internal faults, and power failures and warns of any abnormal conditions. Top-cover LEDs provide status indication and also ensure that the cable is properly installed and operational under raised floors.

Two independent outputs provide a signal to a local alarm panel, Liebert environmental unit, remote building-management system, or external equipment, such as motorized water shut-off valves.

LT460 APPLICATIONS

The LT460 is ideally-suited for:

- Glycol and chilled-water cooling,
- Humidification supply water piping,
- · Condensate pumps and drains,
- Unit and ceiling auxillary drip pans,
- · Overhead piping troughs.

LOCATIONS/PLACEMENT

The LT460 is an excellent choice for:

- Large-scale network control centers,
- Data centers.
- MRI and CAT-scan rooms
- Server rooms and closets.
- Unattended, remote shelters,
- Mechanical equipment rooms,
- Sensitive areas with overhead piping,
- Industrial process-control rooms.

COMPONENTS

Liqui-tect 460 Module

The LT460 consists of a metal enclosure with a hinged top door providing access to the internal circuit board for wiring termination and configuration of DIP switches. The LT460 will monitor up to 100 feet of connected LT500Y leak detection cable

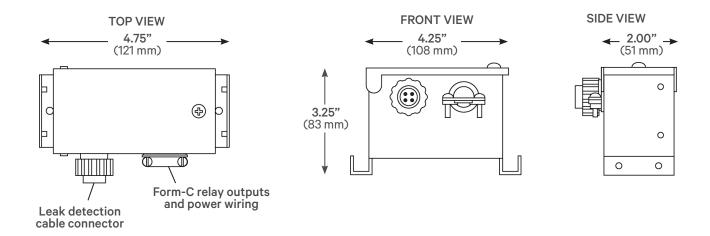
LT500Y Leak Detection Cable

The cable material and construction allow the cable to lie flat when used with hold-down clips. The LT500Y is plenum-rated and UL-listed for safe operation.

- If purchased separately, cables are available in lengths of 15, 35 and 50 feet. These cables can be connected incrementally to monitor from 15 feet up to 100 feet. An end terminator and hold-down clips (two clips required for each 6-8 ft. of cable) must be ordered separately.
- If included in a kit, cables are available in lengths of 20, 25, 30, 35 and 45 feet. Cables in kits cannot be lengthened. Hold-down clips are provided.



DIMENSIONS -TOP, FRONT AND SIDE



SPECIFICATIONS

Power Requirements	24 VAC 120 mA, 50/60 Hz, 3 VA (max.)
Dimensions, W x D x H	5.35 x 3.23 x 3.5 in. (135.9 mm x 82 mm x 88.9 mm) Mounting-holes require #8 screws.
Weight (assembled)	2.0 lb (0.9 kg)
Leak-detection Cable Compatibility	All Liebert LT500 sensing cables
Maximum Leak-detection Cable Length	100 ft (30.5 m)
Metal Enclosure	NEMA 1, IP 30

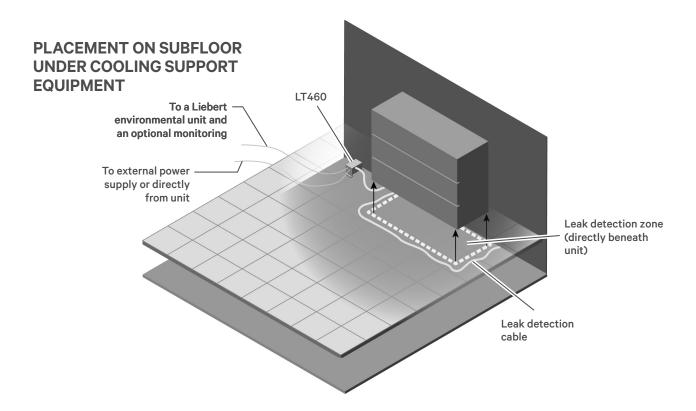
ENVIRONMENTAL CONDITIONS

Operating Temperature	50°F to 104°F (10°C to 40°C)
Operating Humidity	10% to 95% relative humidity (non-condensing)
Operating Altitude	0 to 10,000 ft (0 to 3,048 m)
Output Relay Contact Rating	2 Form-C; 3 A rating at 24 VAC

AGENCY LISTINGS

UL	UL916
C-UL	C22.2, No. 205-M1983
CE	Yes
FCC Compliance	47 CFR, Part 15





CONFIGURATION-SWITCH SETTINGS

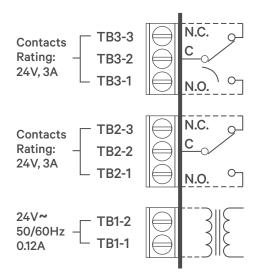
A 4-position DIP switch selects two alarm (filter) delays and three mutually-exclusive alarm modes. The switches are located next to the wiring termination blocks.

SWITCH SETTINGS	OFF	ON
1. Leak Detect Filter—	10 sec	2 min
2. Alarm Latch ———	No	Yes
3. Alarm Retest Delay —	No	1 hr
4. Not Used ————	-	_



ALL CIRCUITS: CLASS 2

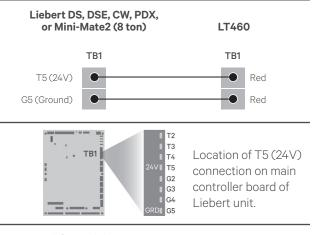
Contacts shown in POWERED, NON-ALARM state







POWER WIRING

The LT460 is rated for 24 VAC, 50/60 Hz, and 0.12 A.






^{*} Requires external transformer (there are no designated terminal connections on the unit)







WIRING TO AUXILIARY ALARM PANELS

The LT460 has two Form-C dry-contact alarm-output contacts (TB2 and TB3). Each contact is rated for 24 VAC at 3 amp..

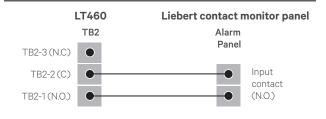


Note: Terminal 50 not available on Mini-Mate2 (8-ton)





NOTE: In iCOM, use the Service Options menu to add that the Liqui-tect is installed.



VertivCo.com | Vertiv Headquarters, 1050 Dearborn Drive, Columbus, OH, 43085, USA



